## **Criterion II – Teaching–Learning and Evaluation**

### **Student Satisfaction Survey on Teaching Learning Process**

Following are questions for online student satisfaction survey regarding teaching learning process.

- 1. How much of the syllabus was covered in the class?
  - 4 85 to 100%
  - 3 70 to 84%
  - 2 55 to 69%
  - 1-30 to 54%
  - 0-Below 30%
- 2. How well did the teachers prepare for the classes?
  - 4 Thoroughly
  - 3 Satisfactorily
  - 2 Poorly
  - 1 Indifferently
  - 0 Won't teach at all
- 3. How well were the teachers able to communicate?
  - 4 Always effective
  - 3 Sometimes effective
  - 2 Just satisfactorily
  - 1- Generally ineffective
  - 0– Very poor communication
- 4. The teacher's approach to teaching can best be described as
  - 4– Excellent
  - 3 Very good
  - 2 Good
  - 1 Fair
  - 0–Poor

- 5. Fairness of the internal evaluation process by the teachers.
  - 4 Always fair
  - 3 Usually fair
  - 2 Sometimes unfair
  - 1 Usually unfair
  - 0– Unfair
- 6. Was your performance in assignments discussed with you?
  - 4 Every time
  - 3 Usually
  - 2-Occasionally/Sometimes
  - 1 Rarely
  - 0-Never
- 7. The institute takes active interest in promoting internship, student exchange, field visit opportunities for students.
  - 4 Regularly
  - 3 Often
  - 2 Sometimes
  - 1 Rarely
  - 0-Never
- 8. The teaching and mentoring process in your institution facilitates you in cognitive, social and emotional growth.
  - 4 Significantly
  - 3 Very well
  - 2-Moderately
  - 1 Marginally
  - 0– Not at all
- 9. The institution provides multiple opportunities to learn and grow.
  - 4 Strongly agree
  - 3 Agree
  - 2-Neutral
  - 1 Disagree
  - 0- Strongly disagree

- 10. Teachers inform you about your expected competencies, course outcomes and programme outcomes.
  - 4 Every time
  - 3 Usually
  - 2- Occasionally/Sometimes
  - 1 Rarely
  - 0– Never
- 11. Your mentor does a necessary follow-up with an assigned task to you.
  - 4 Every time
  - 3 Usually
  - 2 Occasionally/Sometimes
  - 1 Rarely
  - 0 I don't have a mentor
- 12. The teachers illustrate the concepts through examples and applications.
  - 4 Every time
  - 3 Usually
  - 2-Occasionally/Sometimes
  - 1-Rarely
  - 0 Never
- 13. The teachers identify your strengths and encourage you with providing right level of challenges.

age 4

- 4 Fully
- 3 Reasonably
- 2 Partially
- 1 Slightly
- 0- Unable to
- 14. Teachers are able to identify your weaknesses and help you to overcome them.
  - 4 Every time
  - 3-Usually
  - 2 Occasionally/Sometimes
  - 1 Rarely
  - 0 Never

- 15. The institution makes effort to engage students in the monitoring, review and continuous quality improvement of the teaching learning process.
  - 4 Strongly agree
  - 3 Agree
  - 2 Neutral
  - 1 Disagree
  - 0 Strongly disagree
- 16. The institute/ teachers use student centric methods, such as experiential learning, participative learning and problem solving methodologies for enhancing learning experiences.
  - 4 To a great extent
  - 3 Moderate
  - 2-Some what
  - 1 Very little
  - 0 Not at all
- 17. Teachers encourage you to participate in extracurricular activities.
  - 4 Strongly agree
  - 3 Agree
  - 2 Neutral
  - 1 Disagree
  - 0 Strongly disagree
- 18. Efforts are made by the institute/ teachers to inculcate soft skills, life skills and employability skills to make you ready for the world of work.
  - 4 To a great extent
  - 3 Moderate
  - 2-Some what
  - 1 Very little
  - 0 Not at all
- 19. What percentage of teachers use ICT tools such as LCD projector, Multimedia, etc. while teaching.
  - 4 Above 90%
  - 3 70 89%
  - 2 50 69%
  - 1 30 49%
  - 0 Below 29%

20. The overall quality of teaching-learning process in your institute is very good.

- 4 –Strongly agree
- 3 Agree
- 2 Neutral
- 1 Disagree
- 0 Strongly disagree
- 21. Give three observation / suggestions to improve the overall teaching learning experience in your institution.

a)

- b)
- c)



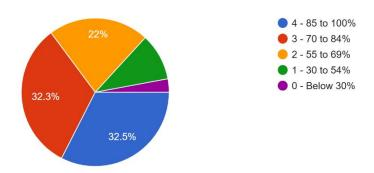
## MAR GREGORIOS COLLEGE OF ARTS & SCIENCE


Affiliated to the University of Madras| An ISO 9001:2015 certified Institution Mogappair West, Chennai-600 037

## 2.7.1 Student Satisfaction Survey 2023-24

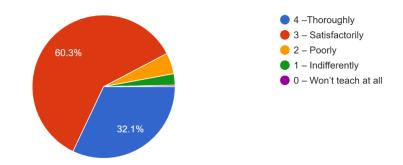
STUDENT SATISFACTORY S	URVEY 2023-24 🖉 🕁			ង	$\odot$	0	5	¢	Ð	å	Published 코는	:	s
		Questions	Responses 859	Settings									
	859 responses				G	View	in Shee	ts	:				
	Summary		Question			Indi	vidual						
	NAME 859 responses												
	Lokesh												
	S S Priyadharshini												
	Asher Presan E												
	Sumesh. S												
	Aswin.g												
	M.Ranjith												?

1. How much of the syllabus was covered in the class? 858 responses

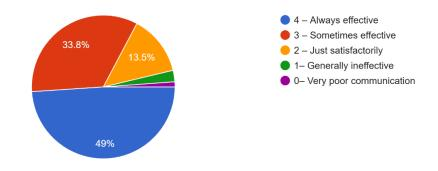




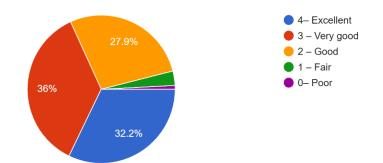
2. How well did the teachers prepare for the classes? 858 responses




#### 3. How well were the teachers able to communicate? 858 responses

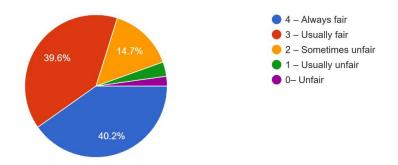


# 4. The teacher's approach to teaching can best be described as <sup>858</sup> responses

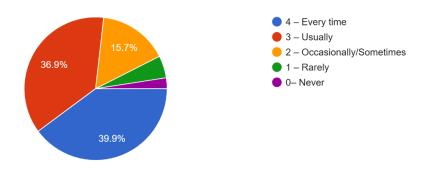




5. Fairness of the internal evaluation process by the teachers. <sup>858</sup> responses

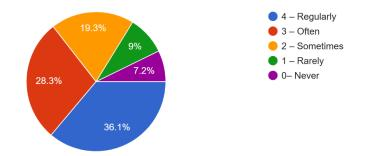


#### 6. Was your performance in assignments discussed with you? 858 responses



7. The institute takes active interest in promoting internship, student exchange, field visit opportunities for students.

858 responses



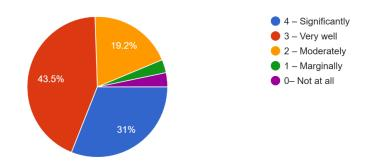


## MAR GREGORIOS COLLEGE OF ARTS & SCIENCE

Affiliated to the University of Madras| An ISO 9001:2015 certified Institution Mogappair West, Chennai-600 037

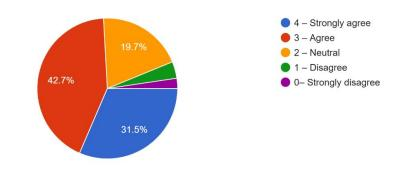
8. The teaching and mentoring process in your institution facilitates you in cognitive, social and emotional growth.

858 responses

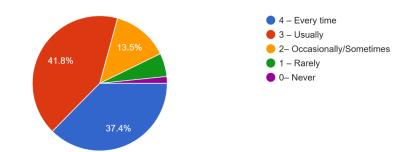



9. The institution provides multiple opportunities to learn and grow.

858 responses

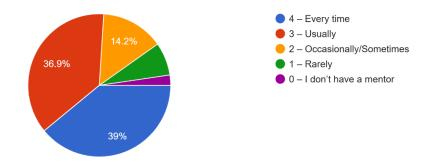


 Teachers inform you about your expected competencies, course outcomes and programme outcomes.
858 responses

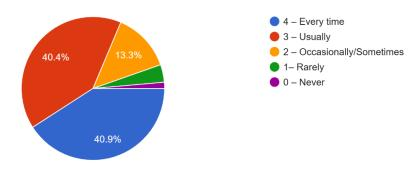




11. Your mentor does a necessary follow-up with an assigned task to you <sup>858</sup> responses

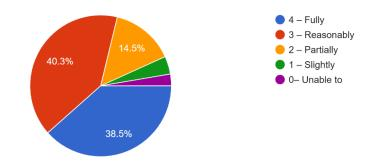



12. The teachers illustrate the concepts through examples and applications. <sup>858</sup> responses



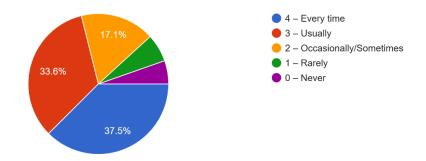
13. The teachers identify your strengths and encourage you with providing right level of challenges.

858 responses

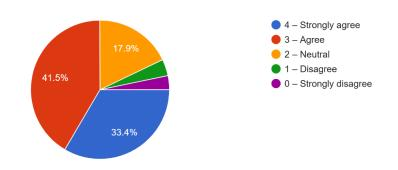




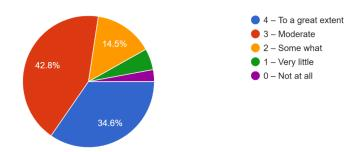
14. Teachers are able to identify your weaknesses and help you to overcome them. <sup>858</sup> responses




15. The institution makes effort to engage students in the monitoring, review and continuous quality improvement of the teaching learning process. 858 responses

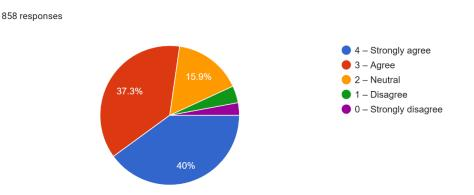


16. The institute/ teachers use student centric methods, such as experiential learning, participative learning and problem solving methodologies for enhancing learning experiences. <sup>858</sup> responses

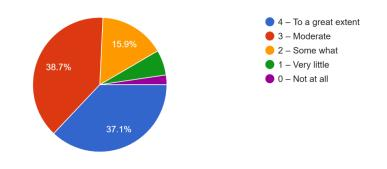




17. Teachers encourage you to participate in extracurricular activities.

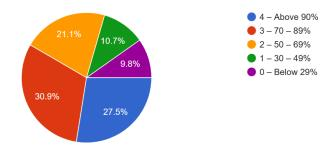


 Efforts are made by the institute/ teachers to inculcate soft skills, life skills and employability skills to make you ready for the world of work.
858 responses



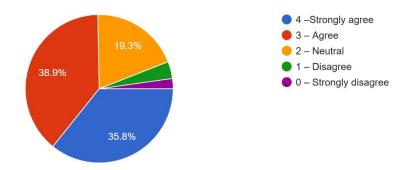
19. What percentage of teachers use ICT tools such as LCD projector, Multimedia, etc. while teaching.

858 responses





20. The overall quality of teaching-learning process in your institute is very good. 858 responses



21. Give observation / suggestions to improve the overall teaching – learning experience in your institution.

21. Give observation / suggestions to improve the overall teaching – learning experience in your institution.	
859 responses	
Excellent	
Nil	
Nothing	
Yes	
Very good	
Very well	
good	
Everything is good	
Nice	



# MAR GREGORIOS COLLEGE OF ARTS & SCIENCE

Affiliated to the University of Madras| An ISO 9001:2015 certified Institution Mogappair West, Chennai-600 037



All good	
Good 👍	
Super	
No	
Excellent	
Ok	
Best teaching	
Nice	

Good teaching	
Average	
Its good	
Nothing to say	
Nill	
Make more sessions	
good	
•	
Excellent teaching	